LIGHTYEARS® REPUBLIC OF Fritz Hansen®

WELCOME


Welcome to the illuminating universe of Lightyears® – Republic of Fritz Hansen™. Working closely with internationally recognized designers and architects, Lightyears develops and manufactures high-quality, modern lighting that unites tradition and innovation, continuing Fritz Hansen's proud traditions of exquisite craftsmanship, quality, and timeless design.



AEON ROCKETTM

DESIGNED BY MORTEN VOSS

Aeon Rocket[™] is the first pendant in history to take full advantage of the luminous qualities of metal and polypropylene simultaneously in a single pendant design. The lamp strikes a fine balance between a simple metal upper shade and a gauzy lower shade. However, the impression of lightness is created by hours and hours of meticulous manual work. 8 light bands made of recyclable polypropylene are carefully woven together into 100 and 98 round wopenings respectively, allowing the light to stream through unhindered.








AQQ1TM DESIGNED BY ANNE QVIST

The AQ01™ desk light reveals a recognisable design expression while offering an innovative take on refined details and curved lines. With its curvy edges and matte finish, the AQ01™ shade is designed to attract the human hand and can be switched on and off or dimmed directly on its head. The diffuser is made using a thicker material to prevent glare and to give off 100 percent direct downward illumination in a symmetric rotational pattern. The delicate arms connecting the two joints hide the wire within and keep it in place with an internal spring, keeping the lamp's elegant exterior clear of excess visual elements.

As a desk light, the AQ01™ can be installed as a plug-in or placed in a table base, and looks equally alluring with the wall bracket as a reading light or as a bedside light.





AVIONTM DESIGNED BY ISKOS-BERLIN

A childhood fascination with Zeppelin airships gliding with steady grace across the sky, inspired Iskos-Berlin to create Avion™. Despite its substantial size, the large, oval pendant hovers playfully in the air, ready to change its direction to suit your desire. The pendant light is made of polyethylene and emits a soft, diffuse light that creates a cosy, natural atmosphere in the room. Avion™ can be arranged in a regular formation or as a dynamic pack. Similarly it can be suspended in a line to mark a passage through a building.





BULB FICTION TM

DESIGNED BY KIBISI

Bulb Fiction™ is close to the classic incandescent bulb, but the shape has been upscaled and designed as a whole unit, uniting socket and bulb into one iconic shape. The same applies to the cord, which has been given extra volume using a thick, white silicone cover. Bulb Fiction™ consists of a hand-blown acid-treated opal glass shade and an aluminium suspension with a soft, organic shape.



CALABASHTM DESIGNED BY KOMPLOT DESIGN

Calabash™ is authentic craftsmanship from the core to the surface.

The organic design idiom and the specially chromed and slightly changeable surface provide Calabash™ with a unique expression. Every pendant goes through a comprehensive 4-step lacquering process, which is exclusively carried out by hand. The three pendant sizes present the same easily recognisable shape, although without being identical.







CARAVAGGIOTM DESIGNED BY CECILIE MANZ

The Caravaggio™ range of high-gloss pendants was launched in 2005 and instantly singled out as a design icon. The distinctive red cord and the polished surface, clearly highlight one of the most striking pendant designs of the 2000s. The praised Cecilie Manz design elegantly combines a recognisable shape with a modern expression.



CARAVAGGIO** MATT

DESIGNED BY CECILIE MANZ

The completely matt finish adds a rare depth and tangibility to the well-known and elegant Caravaggio™ design, imbuing it with a warm, cosy feel. The delicate black, white and two grey tones are carefully balanced and interact elegantly with each other, if you choose to mix the pendants in your interior design solution. The discreet tones are timeless and suit more-or-less all settings.

NEW TONES 2018 - With this line extension the new tones chosen for the Caravaggio™ Matt pendant

have their roots in nature's earthy hues: warm silk, archipelago stone, dark sienna and dark ultramarine. They have depth and they add detail whilst staying true to the classic shape of the renowned design.





CARAVAGGIO**OPAL

DESIGNED BY CECILIE MANZ

With Caravaggio™ Opal, Cecilie Manz has combined the characteristic design with a completely different lighting effect. The opal glass shade emits a soft, dimmed light, which is particularly suitable for rooms where a more evocative lighting is required. The lamp is suspended by the three well-known shackles, which here form a raw and masculine contrast to the feminine opal hand-blown glass.





CARAVAGGIO™ TABLE - FLOOR

DESIGNED BY CECILIE MANZ

The Caravaggio™ Table and Floor lamp impresses with its minimalistic design yet substantial and sculptural appearance. The table lamp possesses the iconic minimalistic design expression, similar to the floor lamp, but in a smaller and more versatile size. A hidden flexible tube allows the shade to be tilted, adjusting the light cone up to 40°. This function makes the lamp more flexible and functional as a light source. The charming little string close to the light functions as a switch. The Caravaggio™ Table lamp is also available as a plug-in version.







CARAVAGGIO™ READ

DESIGNED BY CECILIE MANZ

Based on the well-known Caravaggio™ shape, Cecilie Manz has created a reading lamp series that is precise, refined and, above all, functional. The iconic shade is installed on a flexible tube, allowing you to tilt the shade and direct the light. The floor, table and wall lamps can be rotated for different needs, which – together with the flextube – makes the lamp very functional. The floor and table lamps are fitted with a 3-step touch-control dimmer for adjustment of light intensity. On the wall lamp, the switch is positioned discreetly at the bottom of the wall bracket to ensure easy access.



CONCERT** DESIGNED BY JØRN UTZON

Concert™ gives a pleasant, non-glaring light without compromising the strength of illumination. The chosen shade configuration is visually characteristic of Jørn Utzon and reminds us of his greatest work — the Sydney Opera House.

Concert[™] is designed with four shades and a parabola of drawn steel, resting on a glass cone suspension. The suspension unit sends out a pleasant, even light between the shades. The bottom shade casts light downward to the parabola, which then diffuses it.







CROSS-PLEXTM DESIGNED BY BODIL KJAER

Cross-Plex™ is a pure reflection of the architect and designer Bodil Kjaer's characteristic clean-cut and straight lines – something she uses in everything she has designed. With its clean and straight lines, the Cross-Plex™ lamp is a great example of her functionalistic expression. The lamp is centred on a cross-base of clear acrylic that creates an elegant play of surfaces and incorporates the cord as a central part of the design. The light from the cubic lampshade, shaped in opal acrylic, is designed to create a cosy atmosphere.



DOGUTM DESIGNED BY MICHAEL GEERTSEN

The name Dogu™ is Japanese and refers to old traditional figurines portraying animals and humanoids — much like Michael Geertsen's own art does. The shade is made of bone china — an exclusive material created from actual bone powder and white clay. The translucent material, with suspension in either gold or silver, ensures that the light projects through the shade and renders the lamp light, warm and extremely cosy at the same time. The charming irregularities found in bone china have a lot in common with the beauty marks we experience on natural leather hides. They underline the personality of the material and ensures that no lamps are the same.






DESIGNED BY HENNING LARSEN

HL™ provides a diffuse light. The HL™ lamp is constructed from warm-galvanized steel, untreated copper and clear/opal acrylic. In time, the untreated copper shade takes on a characteristic dark look and eventually it becomes the classic verdigris colour.

Thus the outdoor lamp grows more beautiful year after year.







JUCYTM DESIGNED BY SALTO & SIGSGAARD

The Juicy™ pendant is logical, simple and functional. The various parts of the lamps: the wire, cone and shade come together seamlessly, which makes the pendant seem like an organic whole. Towards the bottom, Juicy™ is finished off with a honeycomb-filter, which effectively concentrates the light while preventing dazzle at the same time. The glossy surface is visually broken by a shiny ring, which marks where the lamp can be separated for change of light source.

KAISER idell™ 6631-T

DESIGNED BY CHRISTIAN DELL

The table lamp model 6631 "Luxus" appeared for the first time in 1936, when Gebr. Kaiser & Co. introduced it. This specific lamp soon became the undisputed top model of the KAISER idell™ series and - then, as well as today - the symbol of noble Germanic design, exquisite choice of materials and precise engineering. The KAISER idell™ 6631-T lamp can be adjusted by loosening the clamp at the base or turning the shade.













KAISER idell™ 6556-T

DESIGNED BY CHRISTIAN DELL

6556-T is a slim, elegant and functional table lamp, a classic in the KAISER idell™ collection. The world-patented swivel joint and the characteristic dome embossed with "ORIGINAL KAISER-idell" is fitted with a small shade suitable for a window frame, shelf or coffee table. The KAISER idell™ 6556-T lamp can easily be tilted from a 15° to 18° angle - functional and beautiful at the same time.



KAISER idell™ 6556-F

DESIGNED BY CHRISTIAN DELL

The KAISER idell™ 6556-F floor lamp is the result of a long-standing tradition for creating original and timeless design. Its minimalistic design appears both timeless and relevant in time. Suitable for cosy corners, bedrooms, sofas or lounge chairs the lamp will enrich any home. KAISER idell™ 6556-F can easily be tilted from a 15° to 18°-functional and beautiful at the same time.






KAISER idell™ 6631-P

DESIGNED BY CHRISTIAN DELL

The KAISER idell™ 6631-P pendant simply combines two fundamental parts of the world patented design: the iconic swivel joint and the classic shade as seen on the original 6631-T table lamp. The minimalistic and compact design of the KAISER idell™ 6631-P allows you to use the lamp in several settings, be it above your kitchen or dining table, coffee table, in a meeting room or in any open space in need of light and bright design made to last for generations.







KAISER idell™ 6718-W

DESIGNED BY CHRISTIAN DELL

The KAISER idell[™] 6718-W, also known as the "scissor lamp", is a true example of dedicated craftsmanship that looks amazing at the same time. The unique construction of the wall lamp is made from the highest quality materials to ensure that your KAISER idell[™] will remain beautiful and durable. The wall mounted lamp has a swivelling shade and a flexible scissor arm with an adjustable length.





LULLABYTM DESIGNED BY MONICA FÖRSTER

The Lullaby™ is formed into a pentagonal, yet slightly organic-looking shape using five slender ash lamellae. The ash gives the diffuse paper shade stability, shape and character. In addition, the shade has outstanding luminous qualities, which enable the Lullaby™ to emit a soft, muted light.





MINGUSTM DESIGNED BY CECILIE MANZ

Mingus™ is organic even if it originates in four straight facets. The lamp's top is flat and fitted with an acrylic fixture that allows light to seep out. The Mingus™ pendant is available in six matt nuances. In addition to Pure White, there are five other tonescarefully selected by Cecilie Manz: Nearly Black, Very Grey, Pale Moss, Light Celadon and Dusty Limestone.

The tones change in different lights and take on the colour of their surroundings.



$\mathsf{NIGHT} \; \mathsf{OWL}^{\scriptscriptstyle\mathsf{TM}}$

DESIGNED BY NICHOLAI WIIG HANSEN

Nicholai Wiig Hansen's inspiration for designing the Night Owl™ table lamp was the desire to create a warm Nordic, cosy wash of light. The design is effortless, and conveys that this is an informal table lamp. It consists of a conical base and oval shade, merging together to form a single unit of balanced proportions. Its organic design gives the lamp a friendly and almost human appearance – it's a lamp with a personality! Night Owl™ is suitable for standing on e.g. a sideboard, shelf, bedside table or in a window.







ORIENT** DESIGN BY JO HAMMERBORG

Orient™ was designed by Jo Hammerborg in 1963 and relaunched by Lightyears in 2013, in one of the original five different surfaces. In close collaboration with the Hammerborg family, the Orient™ pendant is a flawless light design with excellent luminous efficacy and made from the finest quality materials. The organic design expression beautifully connects the deep, vibrant copper glow and the rosewood top. The lamp has 21/24 narrow, vertical slots at the top of the genuine copper shade, allowing light to filter through. The pendant ensures a soft, pleasant light without any glare.



ORIENT** DESIGNED BY JO HAMMERBORG

The Orient™ Black is inspired by the original black design from 1963. The modern interpretation is made in a matt black laquired aluminium version. The matt surface makes the timeless design appear simpler and purer. The black Orient™ shade appears more discreet, while giving a dark gain of the rosewood more prominent role. The large pendant creates new opportunities for interior decoration.







ORIENTTM DESIGN BY JO HAMMERBORG

The characteristic Orient™ pendant in brushed aluminium is not only a light and elegant addition to the existing series of warm and dark colours. It is also a tribute to the original collection where both a copper, a black and a silver coloured version were presented. Nevertheless, this silver coloured aluminium has a personality of its own and renders the design Nordic and exotic at the same time. The well-known oriental shape creates a fascinating contrast in combination with the cool brushed aluminium. As the cherry on top, a suspension in Scandinavian oak combines the shade with a grey textile cord and truly underlines the Nordic appearance. Optically, the brushed aluminium makes the entire design appear light and almost levitating.





PALLASTM DESIGNED BY FORMFJORD

Pallas[™] is a contemporary large room pendant with a unique character inspired by historic chandeliers. The vertical laser-cut slits in the shade create openings for the light and create a sophisticated interplay of light and shadow. With its substantial size, Pallas[™] is made to illuminate grand architectural projects such as lobbies, airports, theatres or museums.







RADONTM DESIGNED BY HANS SANDGREN JACOBSEN

The fundamental geometric forms – the circle and the triangle – are key elements in the design of the Radon™ series. The light from Radon™ is direct and adjustable. The shade is multi-directional and furnished with an asymmetrical reflector, ensuring that light spreads out precisely to the surface where it is needed. The switch is placed at the top of the lamp, while the cord leads discreetly out of the back leg to help preserve the lamp's clean lines.





SUSPENCETM DESIGNED BY GAMFRATESI

GamFratesi's inspiration for the Suspence™ lamp series is translating a movement into a physical shape. The shape of the lamp has been created by pulling – an elementary movement involving physical force. This tensile force is visible at the top of the lamp, where you see the little tip. Suspence™ is organic with a natural soft curve. The original Suspence™ is available in three monochrome looks, merging shade and cord to be perceived as an uninterrupted whole. A lens at the bottom of the lamp concentrates the light, prevents glare and creates an elegant optical illusion of infinite depth – which is why we named it the "infinity diffuser".



SUSPENCETM DESIGNED BY GAMFRATESI

Suspence™ Copper adds a warm and exclusive expression to the already highly acknowledged line of colours in white, light grey and black. This design is not only meant to light up a dark corner, dining table, or kitchen, but is also designed to enrich your entire room with its elegant presence. Because beauty comes in many colours!



SUSPENCETM NOMAD

DESIGNED BY GAMFRATESI


Suspence™ Nomad is GamFratesi challenging conventional thinking in the typical use of a lamp. The Nomad is designed to be moved around in the home e.g. on the floor, staircase or terrace. It appeals to be moved from place to place, without a permanent residence, just like a nomad. The lamp is easily carried by the silicone handle at the top. Suspence™ Nomad is made of polyethylene, which is a tough material, that gives off a soft, diffuse light – creating a cosy atmosphere.










REFERENCES





















FACTS

AEON ROCKET™

COLOUR Aeon-Grey, Aeon-Black

SURFACE Matt lacquer

CORD LENGTH 3/6 m

CORD Aeon-Grey

Grey25, textile Aeon-Black Grey85, textile

Shade: Steel/Aluminium MATERIAL

Diffuser: Polycarbonate (PC)

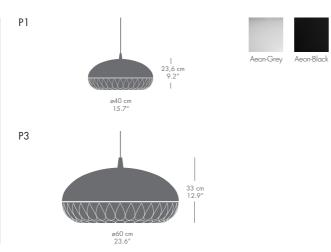
Р1 E27 max 77W LIGHT SOURCE

Р3 E27 max 150W

ENERGY LABEL A++, A+, A, B, C, D

ISOLATION CLASS || IP RATING IP20

CE CERTIFICATION



AQ01™

COLOUR/SURFACE White, Black, Blue SURFACE Matt lacquer

CORD LENGTH

CORD White White, PVC Black Black, PVC

Black, PVC Blue

MATERIAL Shade/Base: Aluminium Diffuser: Polycarbonate (PC)

LIGHT SOURCE LED (Build in)

ENERGY LABEL ISOLATION CLASS || IP RATING IP20 CERTIFICATION CE

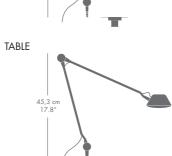
LUMINOUS FLUX 483LM CONNECTED LOAD 7.7W LUMINAIRE EFFICACY 62LM/W COLOUR RENDITION INDEX >90

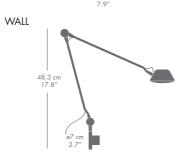
L70 B50 57.000H LUMEN MAINTENANCE LED FAILURE RATE 10% ≤30.000H YES (STEPLESS)

DIMMABLE POTENTIOMETER FOR

BRIGHTNESS CONTROL 10 - 100% 730LX (50CM) ILLUMINANCE COLOUR TEMPERATURE 3000K







$AVION^{\text{TM}}$

COLOUR Opal

MATERIAL Polyethyline (PE)

CORD LENGTH 6 m

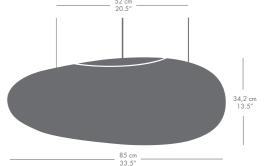
CORD White, PVC with wire

LIGHT SOURCE E27 max 77W

DALI/2x42W GX24Q-4 max 2x42W

E27 **ENERGY LABEL** A++, A+, A, B, C, D DALI/2x42W A

ISOLATION CLASS | IP RATING IP20 CERTIFICATION CE



BULB FICTION™

COLOUR White SURFACE Matt lacquer

MATERIAL Shade: Opal glass

Suspension: Aluminium 3/6 m

White, PVC CORD LIGHT SOURCE E27 max 42W

ENERGY LABEL A++, A+, A, B, C, D

ISOLATION CLASS | CLASS || IP RATING IP20 CERTIFICATION CE

CORD LENGTH





CALABASH™

COLOUR Silver, Gold SURFACE High-gloss, chrome MATERIAL Shade: Aluminium

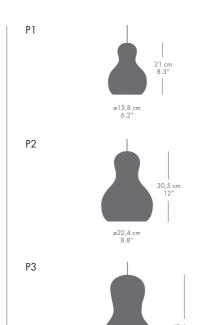
CORD LENGTH 3/6m

CORD Black, textile E27 max 30W LIGHT SOURCE Р1

P2 E27 max 46W P3 E27 max 100W

ENERGY LABEL A++, A+, A, B, C, D

ISOLATION CLASS || IP RATING IP20 CERTIFICATION CE





CARAVAGGIO™

HIGH GLOSS SERIES High gloss, Matt, Opal PO HIGH-GLOSS: White, Black, BlackBlack COLOUR MATT: White, Grey25, Grey45, Black, White Warm Silk, Archipelago Stone, **GLASS** Dark Sienna, Dark Ultramarine GLASS: Opal SURFACE High-gloss lacquer Matt lacquer PO - P2 Shade: Steel MATERIAL P3 - P4 Shade: Aluminium Р1 GLOSS PO - P4 Suspension: Steel/Aluminium ACCESSORIES P3 - P4 Diffuser: Polycarbonate (PC) White CORD LENGTH PO - P2 3 m MATT P2 Opal 3 / 6 m with wire P3 6 m Grey25 Grey45 P3 Opal 6 m with wire P2 P4 6 m with wire CORD High-gloss White Grey25, textile High-gloss Black Red, textile High-gloss BlackBlack Black, textile White, textile Matt White Matt Grey25 Grey25, textile ø25,8 cm 10.1" Matt Grey45 Grey45, textile Matt Black Grey45, textile Р3 Warm Silk Grey45, textile Grey45, textile Archipelago Stone Dark Sienna Dark grey, textile Dark Ultramarine Darl grey, textile Opal Silver-grey, textile LIGHT SOURCE G9 max 33W GLASS E27 max 46W Р1 P2 E27 max 100W E27 max 100W Р3 Opa E27 max 150W P4 DALI GX24Q-4 max 2x42W P4 2x42 GX24Q-4 max 2x42W P4 HIGH GLOSS A++, A+, A, B, C, D **ENERGY LABEL** PO - P3 CLASS II ISOLATION CLASS P4 CLASS I IP RATING IP20 MATT CERTIFICATION CE Grey25 P4 DALI / 2X42W **GLOSS** White Black

CARAVAGGIO™ TABLE / FLOOR

SERIES High gloss, Matt

COLOUR HIGH-GLOSS: White, Black

MATT: Grey25
SURFACE High-gloss lacquer

Matt lacquer

MATERIAL Shade: Aluminium

Base: Steel

CORD LENGTH Table/Table plug-in 2,50 m Floor 2,50 m

CORD High-gloss White Grey25, textile High-gloss Black Red, textile

Matt Grey25 Grey25, textile

LIGHT SOURCE Table/Table plug-in E27 max 40W

Floor E27 max 150W

ENERGY LABEL A++, A+, A, B, C, D

ISOLATION CLASS | IP RATING | IP 20 | CERTIFICATION | CE









CARAVAGGIO™ READ

COLOUR White, Grey25, Black, Opal

SURFACE Matt lacquer

MATERIAL White, Grey25, Black:

Shade: Steel

Base: Die-cast zink alloy

Opal:

Shade: Opal glass Base: Die-cast zink alloy

 CORD LENGTH
 Wall
 1,50 m

 Table/Floor
 2,50 m

 CORD
 White
 White, PVC

Grey25 Grey25, PVC Black Grey45, PVC

Opal Grey25, PVC

LIGHT SOURCE* E27 max 46W

*Table/Floor must be dimmable

ENERGY LABEL A++, A+, A, B, C, D

ISOLATION CLASS | IP RATING | IP20 | CERTIFICATION | CE



ø16 cm 6.2"



90

91

CONCERT™

COLOUR White SURFACE Matt lacquer

MATERIAL Shade: Steel

Suspension: Acid frosted glass

CORD LENGTH P1 3 m

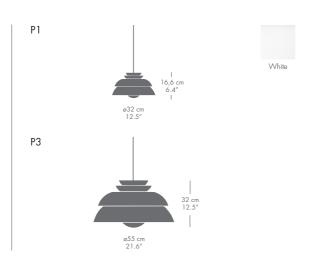
P3 6 m
CORD White, textile

LIGHT SOURCE P1 E27 max 75W

P3 E27 max 150W

ENERGY LABEL A++, A+, A, B, C, D ISOLATION CLASS CLASS II

IP RATING IP20
CERTIFICATION CE



$\mathsf{CROSS}\text{-}\mathsf{PLEX}^{\scriptscriptstyle\mathsf{TM}}$

COLOUR Clear/Opal

MATERIAL Shade: Opal acrylic

Base: Clear acrylic

CORD LENGTH T-300 3 m

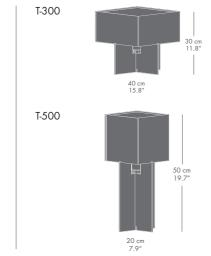
T-500 3 m CORD Black, textile

CORD Black, textile

LIGHT SOURCE E27 max 70W

ENERGY LABEL A++, A+, A, B, C, D

ISOLATION CLASS | CLASS | I | P RATING | IP20 | CERTIFICATION | CE



DOGU™

MATERIAL Shade: Bone china

Suspension: Aluminium - gold/silver

CORD LENGTH 3 m CORD Gol

Gold/silver, textile

LIGHT SOURCE E27 max 40W

ENERGY LABEL A++, A+, A, B, C, D

ISOLATION CLASS | CLASS | IP RATING | IP20 | CERTIFICATION | CE





$HL^{\scriptscriptstyle\mathsf{TM}}$

SERIES Outdoor

COLOUR Copper, Acrylic, Galvanized steel

MATERIAL Upper shade:

Lower shade: Clear/Opal acrylic
Wall arm: Galvanized steel

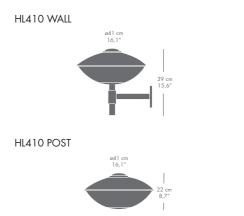
Untreated copper

LIGHT SOURCE HL410 E27 max 100W

ENERGY LABEL A++, A+, A, B, C, D
ISOLATION CLASS | CLASS |, VANDAL CLASS ||

IP RATING IP44

CERTIFICATION CE



JUICY™

COLOUR White, Black SURFACE High gloss lacquer

MATERIAL Shade: Die-cast zink alloy

Diffuser: Polycarbonate

CORD LENGTH 6 m

CORD White White, textile

Black Black, textile

LIGHT SOURCE E27 max 30W

ENERGY LABEL A++, A+, A, B, C, D

ISOLATION CLASS CLASS II
IP RATING IP20
CERTIFICATION CE





93

KAISER idell™

COLOUR White, Black, Dark Green, Ruby Red,

Matt Black

SURFACE High-gloss lacquer

Matt lacquer

MATERIAL Steel/Chrome-plated brass

6631-P 3 m CORD LENGTH

6631-T 2 m 6556-T 2 m 6556-F 2 m

6580-F 2 m 6718-W 2 m

E27 max 60W

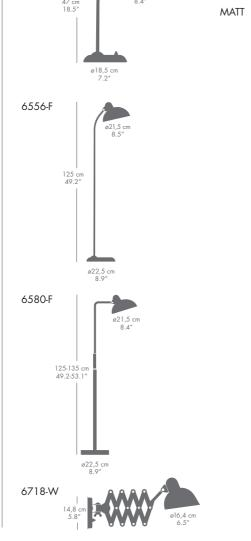
CORD Black, textile

ENERGY LABEL A++, A+, A, B, C, D

ISOLATION CLASS | IP RATING IP20 CERTIFICATION CE

LIGHT SOURCE





LULLABY™

COLOUR Opal

MATERIAL Shade: Paper/Ash wood

Suspension:Steel

CORD LENGTH 3/6 m CORD White, textile

E27 max 46W LIGHT SOURCE P2-P3 E27 max 100W

A++, A+, A, B, C, D **ENERGY LABEL**

ISOLATION CLASS II IP RATING IP20 CERTIFICATION CE, FSC











SURFACE

COLOUR White, Dusty Limestone, Light Celadon,

Pale Moss, Very Grey, Nearly Black, Semi-matt lacquer

MATERIAL Aluminium/Acrylic

CORD LENGHT

White White, textile CORD

All others Grey25, textile

E27 max 46W LIGHT SOURCE P2 E27 max 70W

A++, A+, A, B, C, D

ENERGY LABEL ISOLATION CLASS ||

IP RATING IP20 CERTIFICATION CE

Р1

P2

Р1

P2

Р3







NIGHT OWL™

COLOUR Midnight Blue (dark blue) Smokey White (off-white)

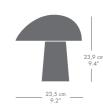
SURFACE Matt lacquer

MATERIAL Shade: Aluminium

Base: Aluminium/Ash Diffuser: Polycarbonate (PC)

CORD LENGTH 2 m CORD Black, textile LIGHT SOURCE E27 max 15W **ENERGY LABEL** A++, A+, A, B, C, D

ISOLATION CLASS | IP RATING IP20 CERTIFICATION CE





$\mathsf{ORIENT}^{\scriptscriptstyle\mathsf{TM}}$

COLOUR Copper, Black, Aluminium

SURFACE Copper Polished, clear lacquer coated

Black Matt lacquer

Aluminium Brushed, clear lacquer coated

MATERIAL Copper Copper/Rosewood

Black Aluminium/Rosewood

Aluminium Aluminium/Oak

CORD LENGTH P1-P2 3/6 m P3 6 m

CORD Copper Black, textile

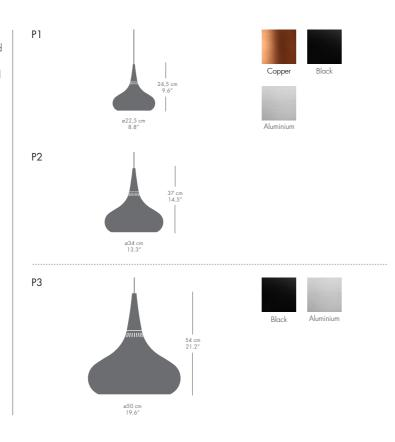
> Black Black, textile Aluminium Grey, textile

E27 max 60W LIGHT SOURCE E27 max 75W P2

Р3 E27 max 100W

ENERGY LABEL A++, A+, A, B, C, D

ISOLATION CLASS | IP RATING IP20 CERTIFICATION CE



PALLAS™

COLOUR White, Black SURFACE High gloss lacquer

MATERIAL Shade: Steel

Diffuser: Acid-treated opal glass

Suspension: Metal wire

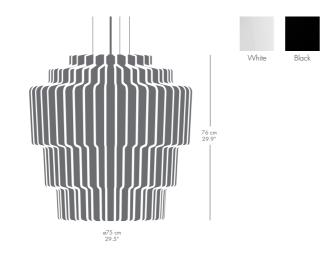
CORD LENGTH 6 m with wire

CORD White White, PVC Black, PVC Black

LIGHT SOURCE E27 max 200W

ENERGY LABEL A++, A+, A, B, C, D

ISOLATION CLASS | IP RATING IP20 CERTIFICATION CE



$RADON^{\mathsf{TM}}$

COLOUR Alba, Nigra SURFACE Semi-matt lacquer

MATERIAL Shade: Sandblasted aluminium Turned brass/steel bars

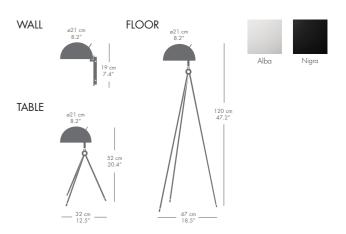
Wall 3,30 m CORD LENGTH Table 2,50 m

Floor 2,50 m Black, PVC

CORD LIGHT SOURCE E14 max 25W

ENERGY LABEL A++, A+, A, B, C, D

ISOLATION CLASS II IP RATING IP20 CERTIFICATION CE



SUSPENCE™

COLOUR White, Light grey, Black, Copper SURFACE White Matt lacquer

Light grey Matt lacquer Black Matt lacquer

Polished, clear lacquer coated Copper

Р1

P2

MATERIAL Shade: Aluminium

Polished copper

Diffuser: Polycarbonate (PC)

CORD LENGTH 3/6 m

CORD

LIGHT SOURCE

White Matt white, PVC

Light grey Matt light grey, PVC Black Matt black, PVC

Copper Matt black, PVC E27 max 53W

E27 max 100W

A++, A+, A, B, C, D **ENERGY LABEL**

ISOLATION CLASS | CLASS | IP RATING IP20 CERTIFICATION CE



ø38,5 cm 15.1"





SUSPENCE™ NOMAD

COLOUR

MATERIAL Polyethylene (PE)

CORD LENGTH 4 m CORD Grey, PVC Red, PVC

LIGHT SOURCE E27 max 46W

ENERGY LABEL A++, A+, A, B, C, D ISOLATION CLASS | CLASS ||

IP RATING IP20 CERTIFICATION CE

OVERVIEW COLLECTION/SIZES

	PENDANT	PO	P1	P2	P3	P4	WALL	TABLE	FLOOR
Aeon Rocket [™]			ø40 x 23,6 cm		ø60 x 33,2 cm				
AQ01 TM							h 48,3 cm	h 45,3 cm*	
Avion™	ø34,2 x 85 cm								
Bulb Fiction™	ø12,8 x 21 cm								
Calabash™			ø15,8 x 21 cm	ø22,4 x 30,5 cm	ø34 x 48,4 cm				
Caravaggio™		ø11 x 14,5 cm	ø16,5 x 21,6 cm	ø25,8 x 33,7 cm	ø40 x 51,6 cm	ø55 x 70,2 cm		h 51,7 cm*	h 151,5 cm
Caravaggio Matt™			ø16,5 x 21,6 cm	ø25,8 x 33,7 cm	ø40 x 51,6 cm	ø55 x 70,2 cm		h 51,7 cm*	
Caravaggio Opal™			ø16,5 x 21,6 cm	ø25,8 x 33,7 cm	ø40 x 51,6 cm	ø55 x 70,2 cm			
Caravaggio Read™							h 20,6 cm	h 50 cm	h 110 cm
Concert [™]			ø32 x 16,6 cm		ø55 x 32 cm				
Cross-Plex [™]								h 50 / 30 cm	
Dogu™	ø24 x 32,9 cm								
HL™ 410 OUTDOOR							ø41 x 39 cm		
Juicy™	ø43,5 x 44 cm								
KAISER idell™ 6556								h 47 cm	h 125 cm
KAISER idell™ 6580									h 125-135 cm
KAISER idell™ 6631	ø28,5 x 13,5 cm							h 42,5 cm	
KAISER idell™ 6718							d 47-89 cm		
Lullaby™			ø24 x 22,6 cm	ø43 x 39,6 cm	ø58,8 x 56 cm				
Mingus™			ø22 x 21,3 cm	ø34 x 32 cm					
Night Owl™								h 23,9 cm	
Orient [™] Copper			ø22,5 x 24,5 cm	ø34 x 37 cm					
Orient™ Black/Aluminium			ø22,5 x 24,5 cm	ø34 x 37 cm	ø50 x 54 cm				
Pallas™	ø75 x 76 cm								
Radon™							ø21 cm	h 52 cm	h 120 cm
Suspence™			ø24 x 22,5 cm	ø38,5 x 36 cm					ø38,5 x 42,6 cm
*) Also available in Plug-In									

Some models are only available in EU

98

PLEASE GO TO FRITZHANSEN.COM FOR FURTHER INFORMATION

